# Unpaid care and domestic work: valuation, and policy making use

Fifth Global Forum on Gender Statistics Aguascalientes, Mexico, November 3th to 5th, 2014

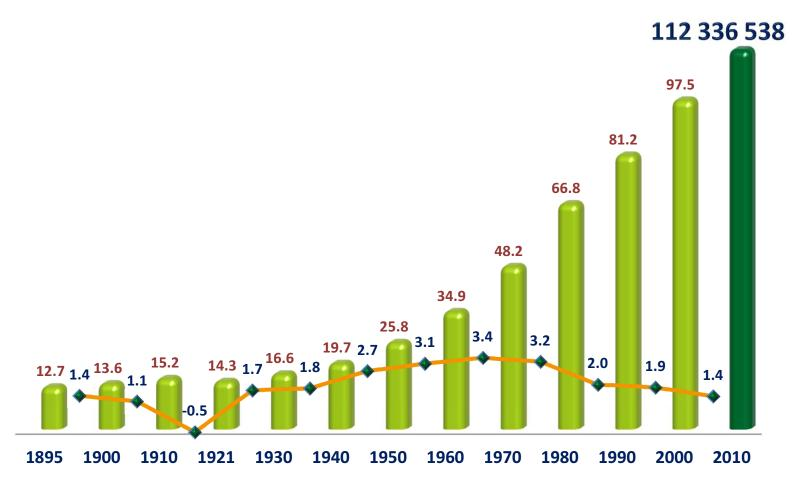
Session 5: Measurement of time spent in care and domestic work, its valuation for satellite accounts and the economy of care

Mr. Félix Vélez INEGI's Vice-President

November 4th, 2014

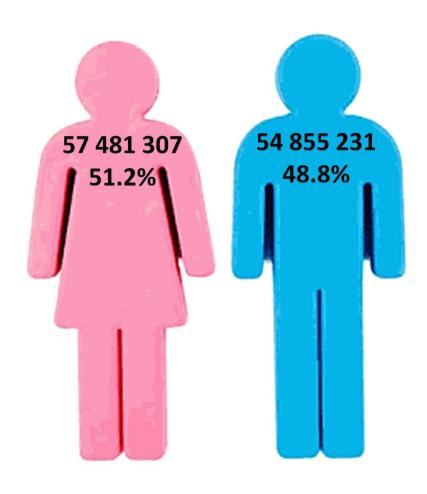


# Mexican context: Total population and annual average rate of growth 1895-2010



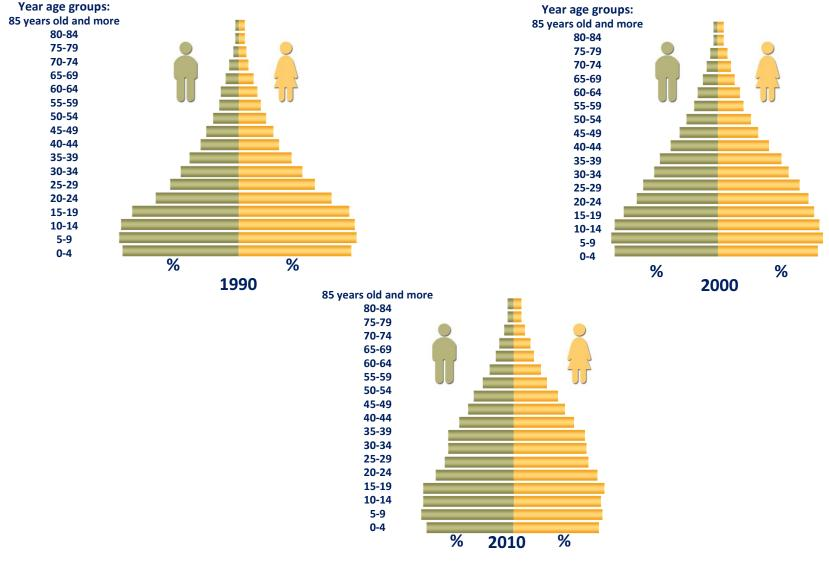
Source: Population and Housing Census 2010. INEGI.

### Sex distribution of population, 2010



Source: Population and Housing Census 2010. INEGI.

### Population structure, 1990, 2000 and 2010



Source: Population and Housing Census 2010. INEGI.



### National Survey of Occupation and Employment

#### Objective

To gather statistical information on: 1) occupational characteristics
of the national population; and 2) other demographic and economic
variables that allow a more thorough understanding of labor supply
and demand characteristics.

#### Geographic coverage

- National
- States
- 32 cities self-represented

#### Sample size

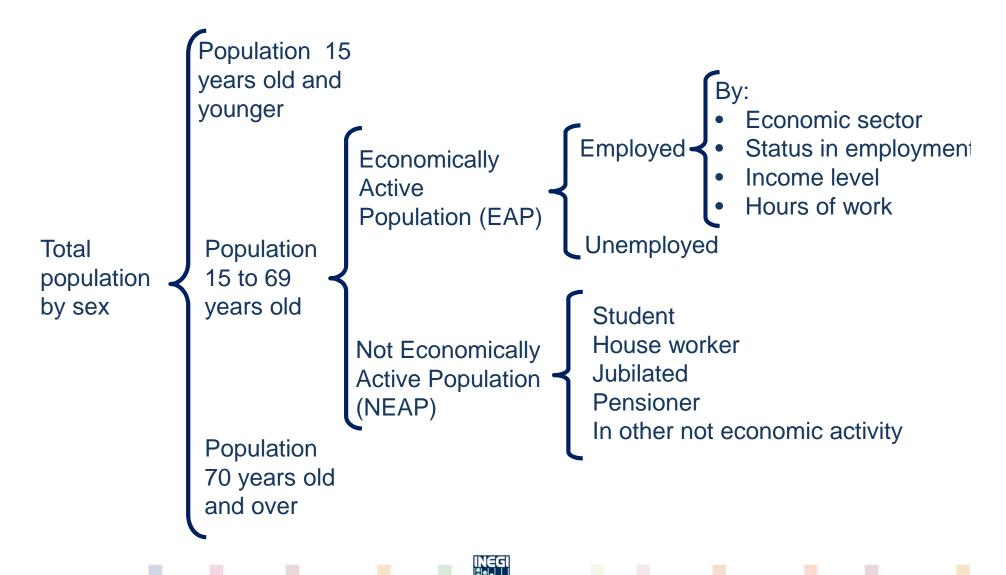
Quarterly sample size is 120 260 dwellings.

#### **Temporality**

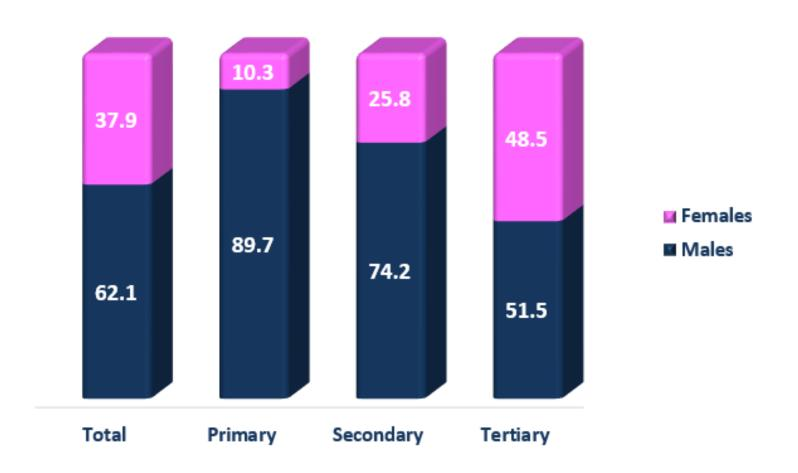
- Monthly
- Quarterly



### Sex distribution of Economically Active Population

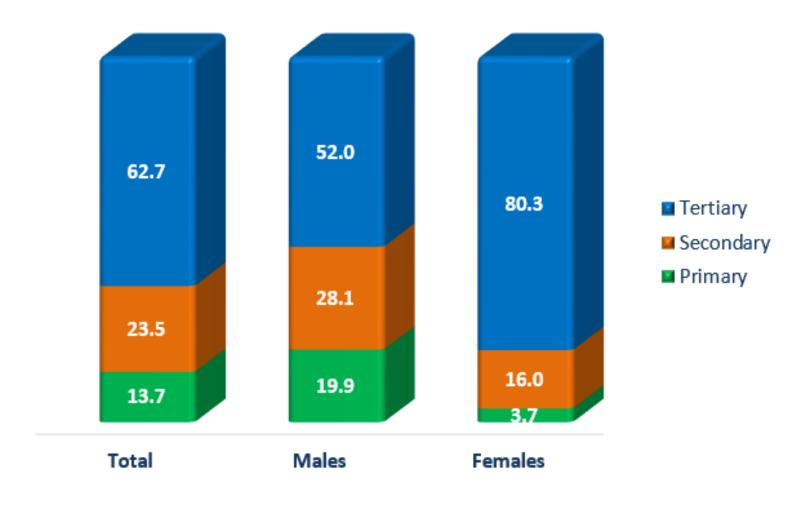


# Sex distribution of employed population by economic sector of activity, II-2014



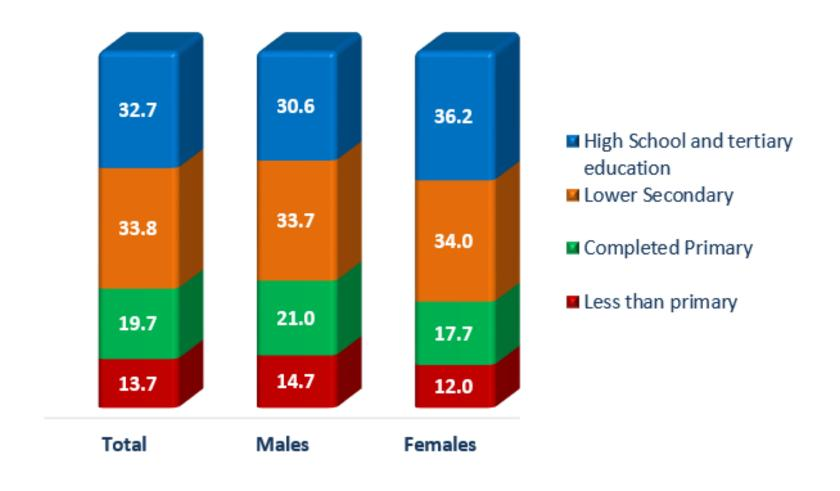


# Sex distribution of employed population by economic sector, II-2014





### Sex distribution of employed population by educational level, II-2014



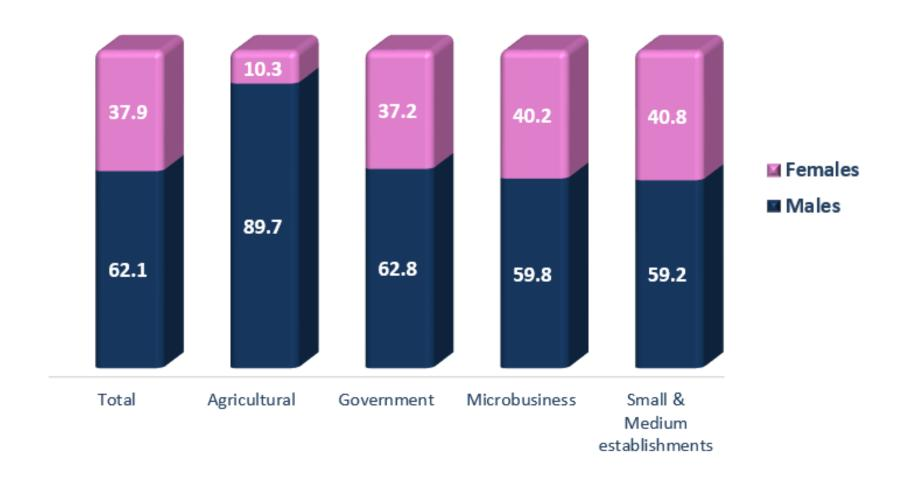


# Sex distribution of employed population by status in employment, II-2014





# Sex distribution of freelance workers by area and business size, II-2014



### National Time Use Survey

### Objective

 To capture time spent by persons 12 years and older on their daily activities and to provide the necessary statistical information inputs to measure all forms of work of individuals, including both: 1) paid and 2) unpaid work in the household.

### Geographic coverage

- National.
- Localities with less than 2 500 inhabitants and four regions.

#### Sample size

17 000 dwellings.

#### National Time Use Survey

#### Classifications

International Classification of Activities for Time Use Statistics (ICATUS)

#### Thematic coverage

- Cooking, making drinks, setting and serving tables.
- Cleaning and upkeep of dwelling and surroundings.
- Care of textiles: sorting, mending, washing, ironing and ordering clothes and linen.
- Shopping for goods and non-personal services: capital goods, household appliances, equipment, food and various household supplies.
- Household management: planning, supervising, paying bills, etc.
- Physical care of the sick, disabled, elderly household members: washing, dressing, feeding and helping.
- Community services and help to other households.

#### National Time Use Surveys

In gender statistics, time use surveys provide numeric evidence about differences in participation of women and men on:

- paid work;
- domestic work;
- family care, including child and adult care;
- personal care and;
- leisure activities.

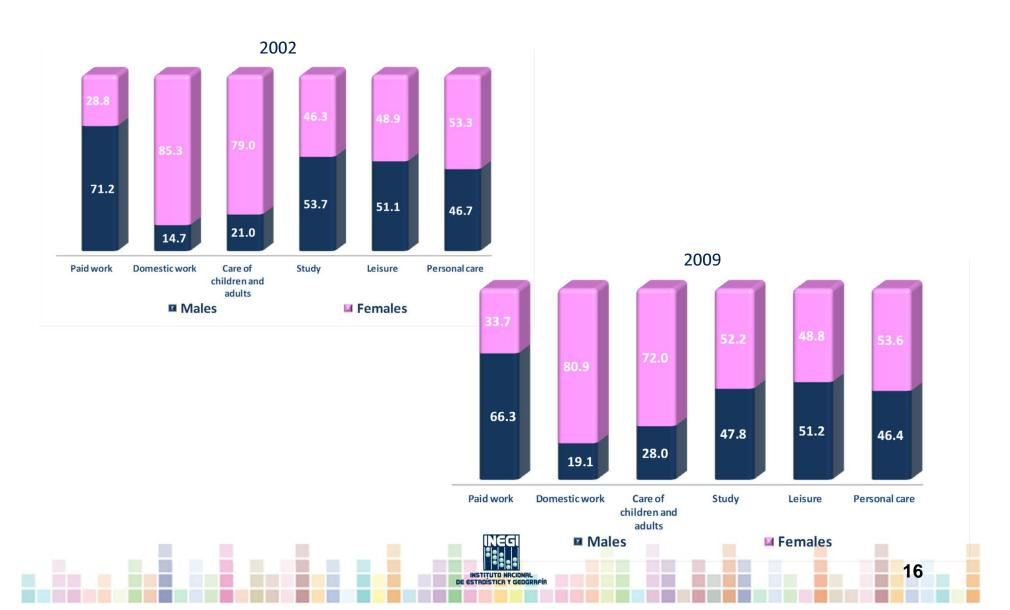
Comparative analysis of survey data shows not only changes in how people spend their time but also, different patterns of time use associated with gender, which provides clear evidence of the roles played by women and men in family and social life.

### **National Time Use Surveys at INEGI**

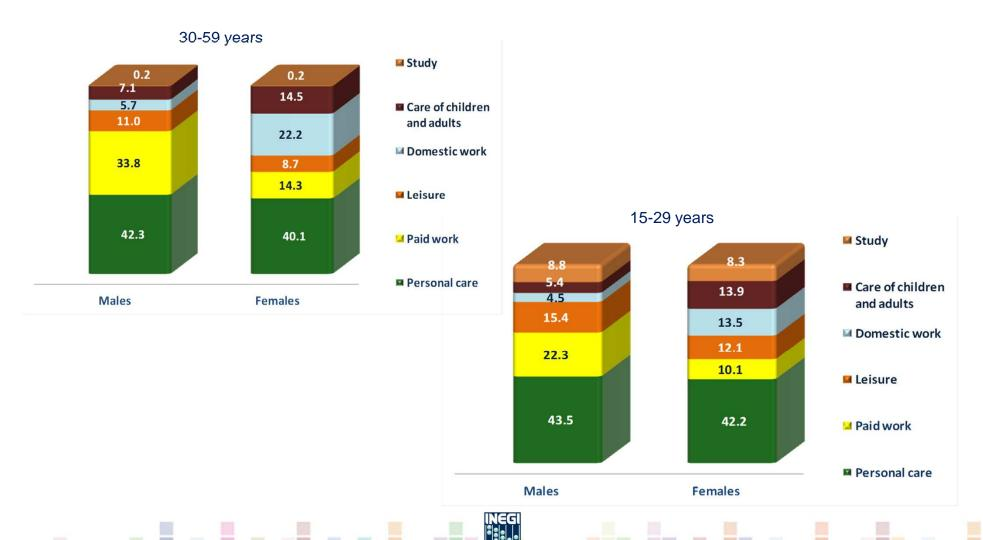
- In 1996, 1998, and 2002, the National Institute of Geography and Statistics (INEGI) carried out time use modules as part of the National Household Income and Expenditure Survey (ENIGH).
- In 2009 INEGI conducted the National Survey of Time Use as a special independent survey.



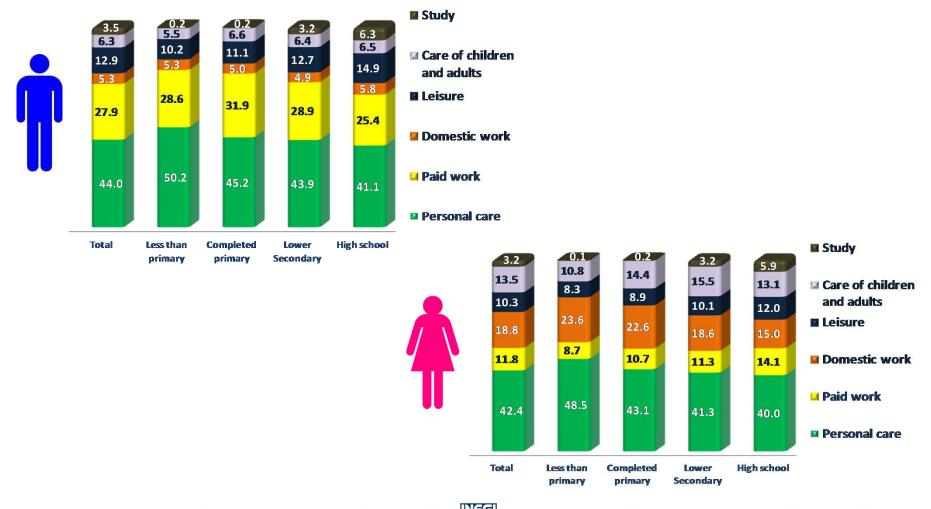
## Sex distribution of weekly time use for population 15 years and older, by kind of activity, 2002-2009



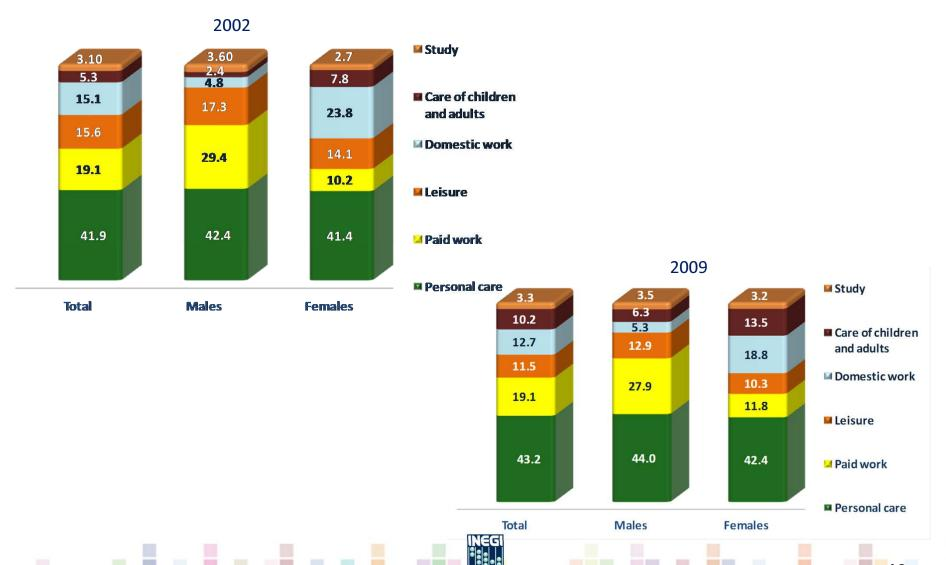
# Sex distribution of weekly time use disaggregated by age group and kind of activity, 2009



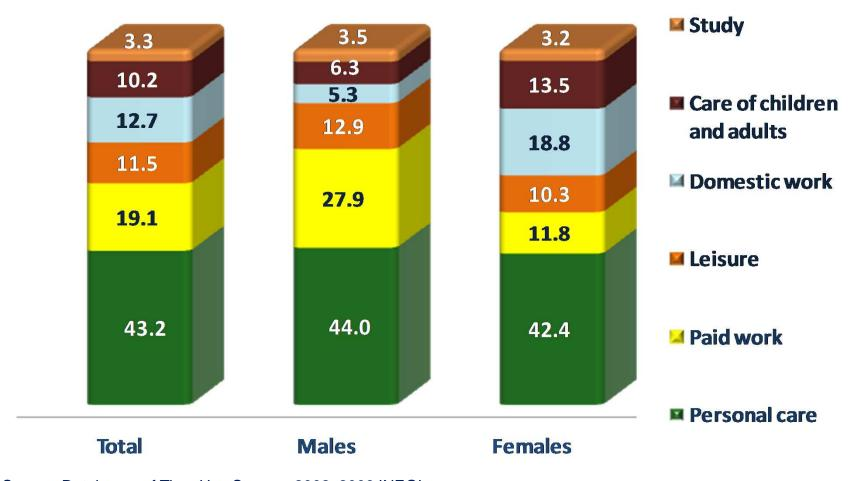
## Distribution of weekly time use, disaggregated by sex, educational level, and kind of activity, 2009



## Sex distribution of weekly time use for population 15 years and over, by kind of activity, 2002-2009



# Sex distribution of weekly time use for population 15 years and over, by kind of activity, 2009



Source: Databases of Time Use Surveys 2002, 2009 INEGI.

#### National Time Use Survey

#### Some signs of improvement:

- From 2002 to 2009, participation of study time in total time allocation was reversed in terms of sex: while in 2002 men had greater participation, women's participation was bigger in 2009.
- For the same period, women changed their distribution of time:
  - Decrease on time spent in domestic work, from 23.8 to 18.8%.
  - Increase on:
  - 1. time spent on paid work from 10.2 to 11.8%;
  - 2. study time, that also increased slightly, from 2.7 to 3.2%.

## National Accounts System Satellite Account of Unpaid Household Work

### Objective

- Economic valuation of unpaid work that household members perform in activities to generate services that allow to meet their needs.
- Allows the evaluation of the contribution of households to the national economy, by giving a value to the production of household services not included in standard measurement of GDP.

### Satellite Account of Unpaid Household Work in Mexico

#### Methodology

 Defines unpaid work of households, as time spent on housework and care, provided by household members to produce services for consumption within the household, without obtaining a payment or remuneration, hence outside of GDP measurement.

### Satellite Account of Unpaid Household Work

#### International recommendations:

- National Accounts System
  - UN, IMF, WB, OECD, EUROSTAT
- Household Production and Consumption Proposal for a Methodology of Household Satellite Accounts, 2003
  - EUROSTAT
- Manual on the measurement of volunteer work, 2008
  - ILO



### Satellite Account of Unpaid Household Work

Requires two inputs for assessing unpaid household work:

- To measure time spend on unpaid work: National Time Use Survey generates two sets of data: number of hours of unpaid work and the individuals who perform it.
- To determine the cost per hour spent on unpaid care and domestic work: National Occupation and Employment Survey provides gross values from average earnings by economic activity, according to the North American Industry Classification System (NAICS).

### Delimitation of activities

	V
Satellite Account INCLUDES	Satellite Account EXCLUDES
Services for own final use made with unpaid work.	Production of goods for final self-use
<ul> <li>Cleaning and upkeep of dwelling and surroundings</li> </ul>	Production of agricultural goods
<ul> <li>Cooking, making drinks, setting and serving tables</li> </ul>	Self-building of dwelling
Care of durable goods of household members	Self-consumption goods
<ul> <li>Physical care of children: washing, dressing, feeding. Teaching, training and instruction of own children</li> </ul>	• Self-use services
<ul> <li>Physical care of the sick, disabled, elderly household members: washing, dressing, feeding, helping</li> </ul>	Services of dwellings
<ul> <li>Travel related to care of children, the sick, elderly and disabled in the household</li> </ul>	Domestic services
<ul> <li>Community services and volunteer work</li> </ul>	

#### Delimitation of activities

**Includes:** Household's activities defined as productive, if it can be delegated to somebody else or provides a product or service that can be exchanged in the market, like provision of:



**Excludes**: **Personal activities** that usually cannot be delegated, and **Secondary activities**, only the hours expended in the principal activity were valued.



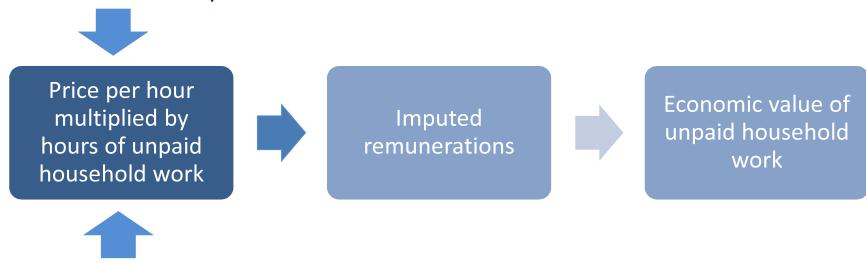
### Satellite Account of Unpaid Household Work

#### Valuation methods:

- Replacement cost for individual function: the cost of hiring specific workers for activities carried out with unpaid household work (opportunity cost).
- Hybrid: this approach uses pay to domestic worker to value the activities normally performed by a housewife and, for other activities, uses the replacement cost of each individual function.

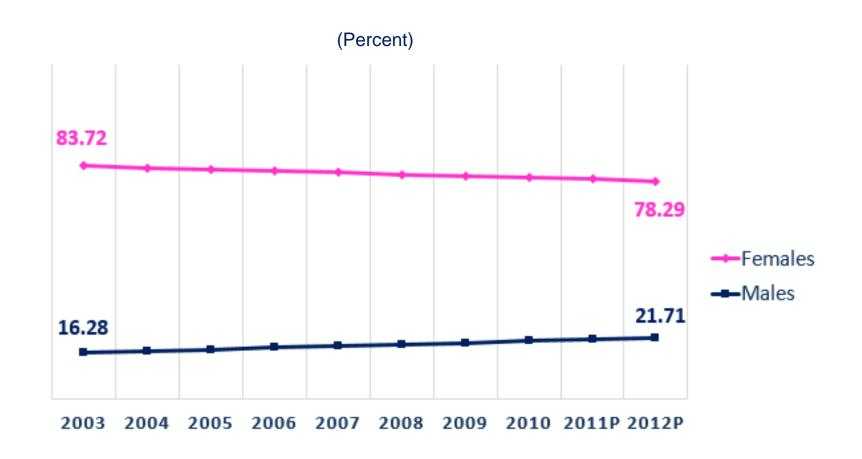
### Methodological framework

- National Survey of Occupation and Employment
- National Account System



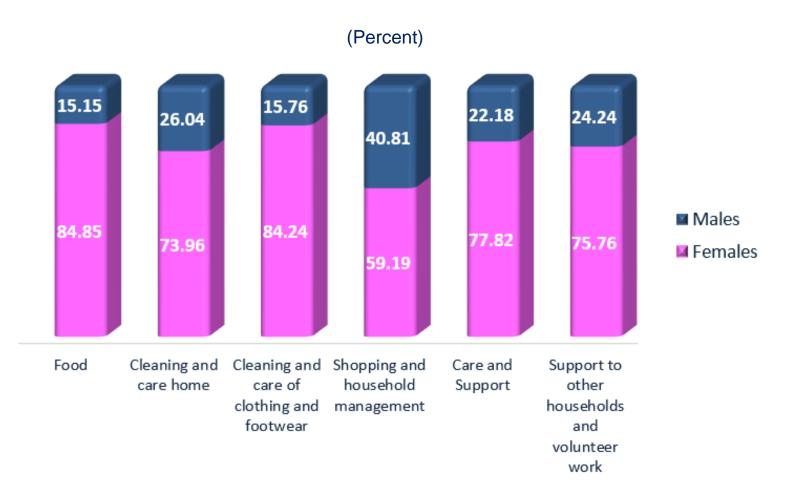
National Time Use Survey

### Sex distribution of hours devoted to unpaid household work, 2003- 2012



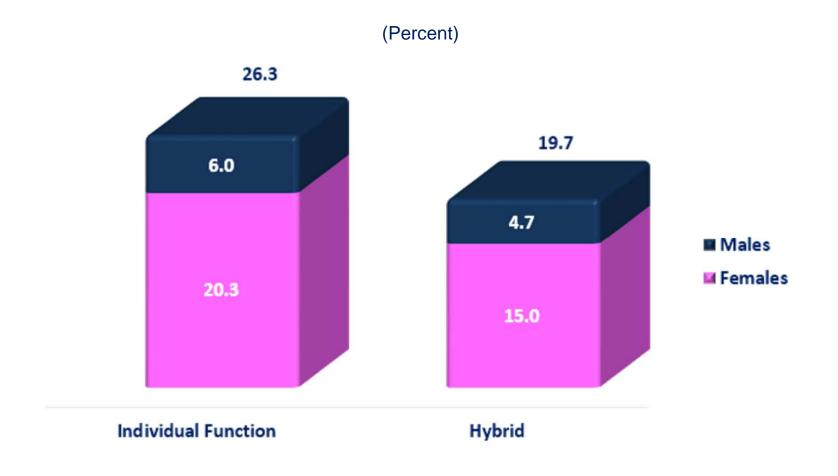
INEGI. Satellite Account of Unpaid Work of Households in Mexico 2012. Preliminary data. Base year 2008.

## Sex distribution of unpaid household work hours, by kind of activity, 2012



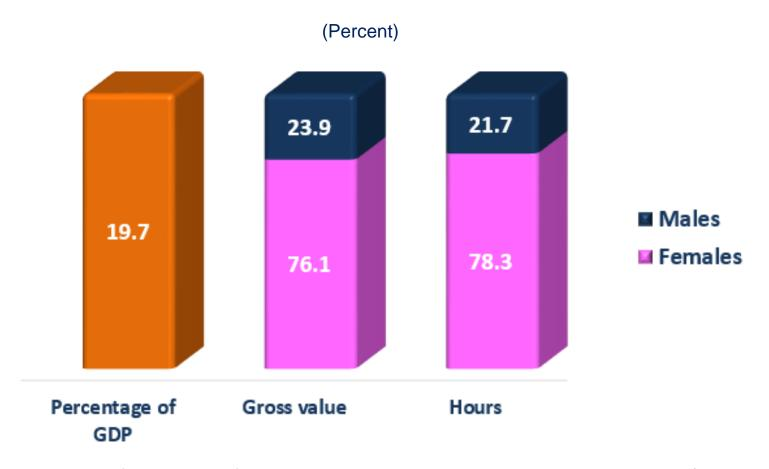
INEGI. Satellite Account of Unpaid Work of Households in Mexico 2012. Preliminary data. Base year 2008.

### Sex distribution of unpaid household work value relative to GDP by valuation method, 2012



INEGI. Satellite Account of Unpaid Work of Households in Mexico 2012. Preliminary data. In current prices (base year 2008).

### Share in GDP of the gross economic value of unpaid household work, by hybrid method of assessment, 2012



INEGI. Satellite Account of Unpaid Work of Households in Mexico 2012. Preliminary data. In current prices (base year 2008).

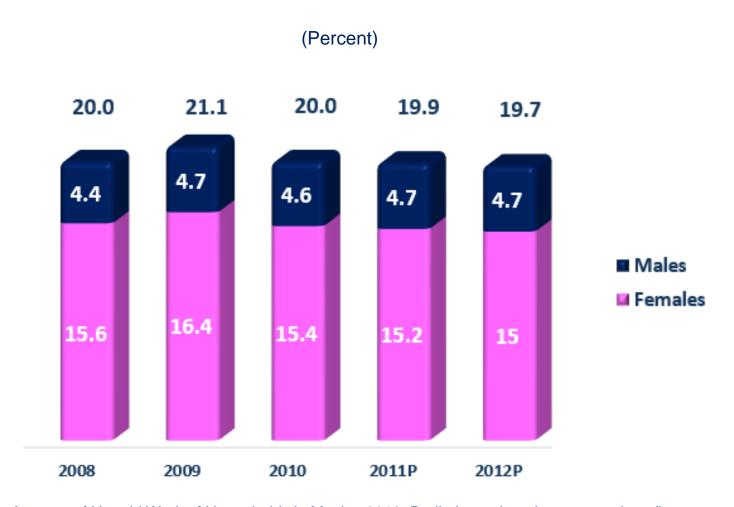
### Sex distribution of unpaid household work by hybrid method of assessment, 2012

(Percent)



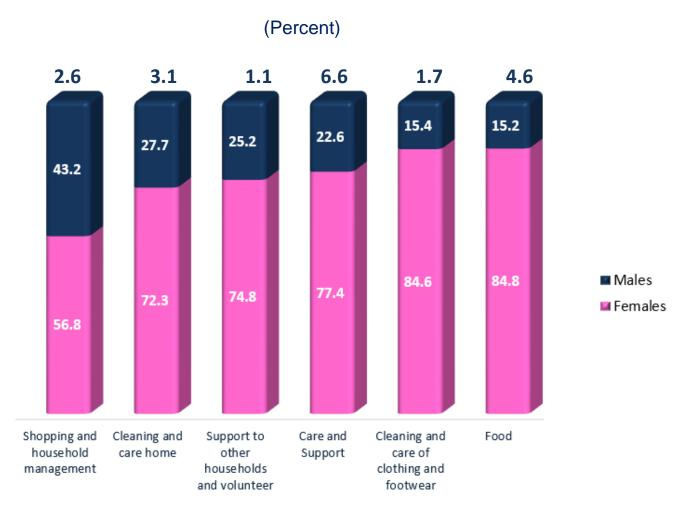
INEGI. Satellite Account of Unpaid Work of Households in Mexico 2012. Preliminary data. In current prices (base year 2008).

### Sex distribution of unpaid household work value, 2008-2012



INEGI. Satellite Account of Unpaid Work of Households in Mexico 2012. Preliminary data. In current prices (base year 2008).

# Sex distribution of unpaid household work value, by kind of activity, 2012



INEGI. Satellite Account of Unpaid Work of Households in Mexico 2012. Preliminary data. In current prices (base year 2008).

# Thank you!

#### Conociendo México

01 800 111 46 34

www.inegi.org.mx atencion.usuarios@inegi.org.mx







INSTITUTO NACIONAL
DE ESTADÍSTICA Y GEOGRAFÍA